Current State of Outcomes

Philip Smyth





1

Enrollment

 21 Pharmacies have enrolled under the APC OutcomeMD program

But

 Only 8 Pharmacies have sent >100 assessments

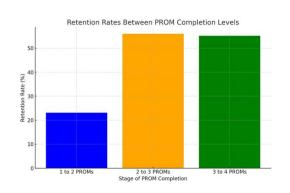




2

Surveys Completed

- **6114** patients completed ≥ 1 PROM
- 1410 patients completed ≥ 2 PROMs
- **789** patients completed ≥ 3 PROMs
- 435 patients completed ≥ 4 PROMs



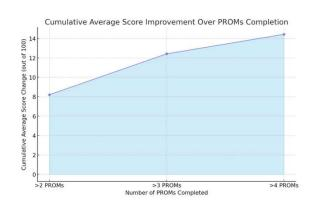




3

Outcomes Sample- APC Female Assessment

Number of Patients of completed >2 PROMs 8.206 Average score change in symptom (out of 100) Average % change in symptom 21.16% Number of Patients of completed >3 PROMs Average score change in symptom (out of 100) 4.218 Average % change in symptom 14.69% Number of Patients of completed >4 PROMs 163 Average score change in symptom (out of 100) 2.015 10.67% Average % change in symptom



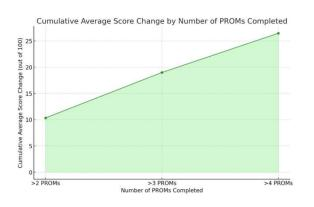




4

Outcomes Sample- APC Male Assessment

Number of Patients of completed >2 PROMs	28
Average score change in symptom (out of 100)	10.341
Average % change in symptom	26.50%
Number of Patients of completed >3 PROMs	20
Average score change in symptom (out of 100)	8.663
Average % change in symptom	15.50%
Number of Patients of completed >4 PROMs	9
Average score change in symptom (out of 100)	7.466
Average % change in symptom	18.80%





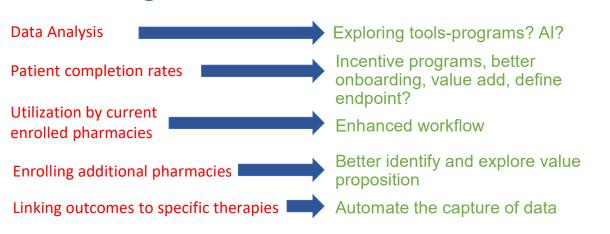


20 (34

OWNER SUMMIT

5

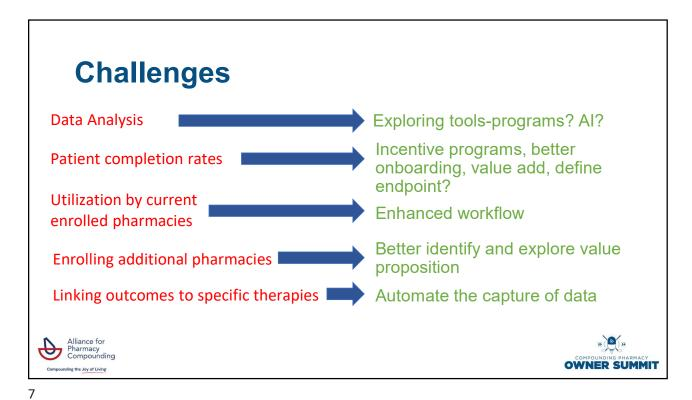
Challenges



6

Alliance for

Pharmacy Compounding



Challenges

SOFTWARE INTEGRATION



